
Addressing Cancer-Related Financial Toxicity in Oncology Care Settings



Stephanie B Wheeler, PhD MPH

Professor of Health Policy and Management Gillings School of Global Public Health Associate Director of Community Outreach and Engagement Lineberger Comprehensive Cancer Center University of North Carolina at Chapel Hill

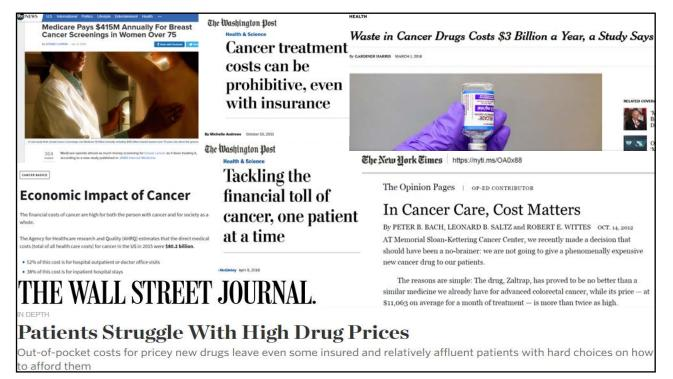
and

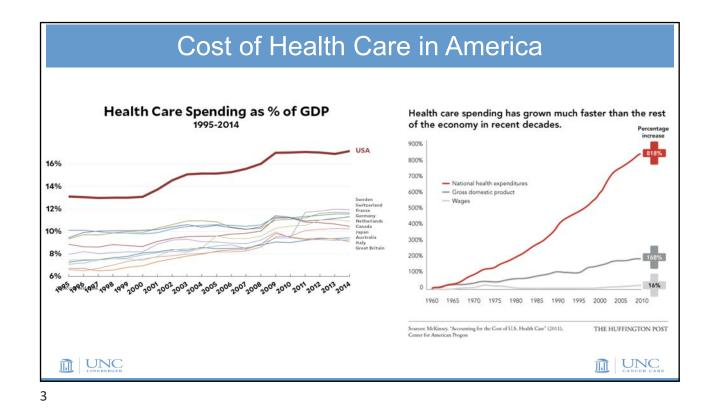
Donald L. Rosenstein, MD

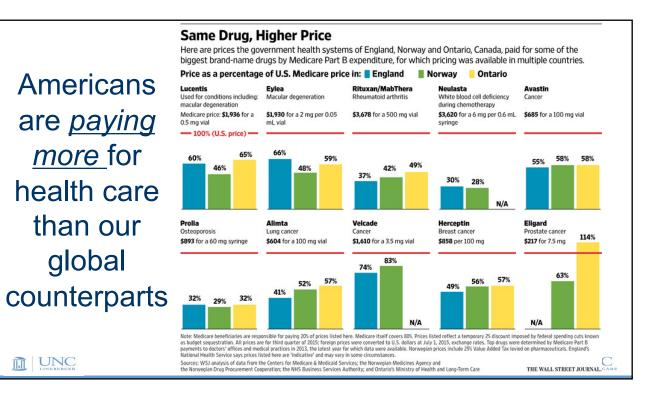
Professor of Psychiatry and Medicine Division Head, General Adult Psychiatry Director of the Comprehensive Cancer Support Program Lineberger Comprehensive Cancer Center University of North Carolina at Chapel Hill

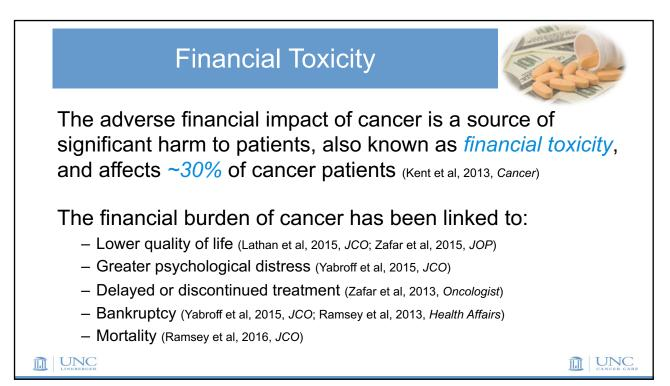


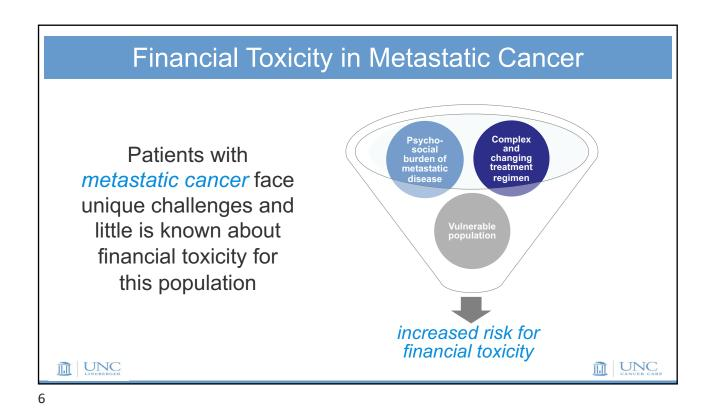
1

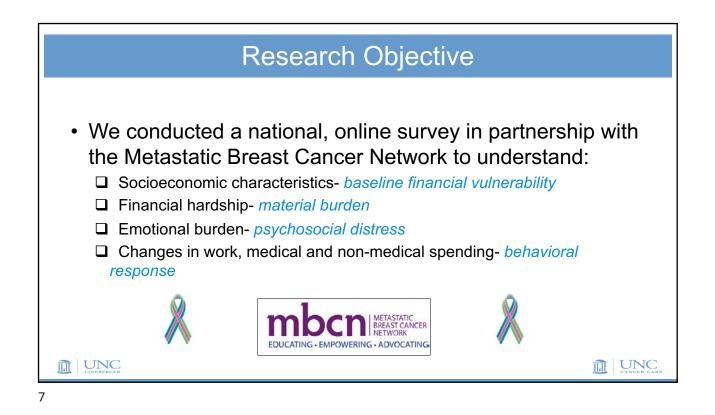








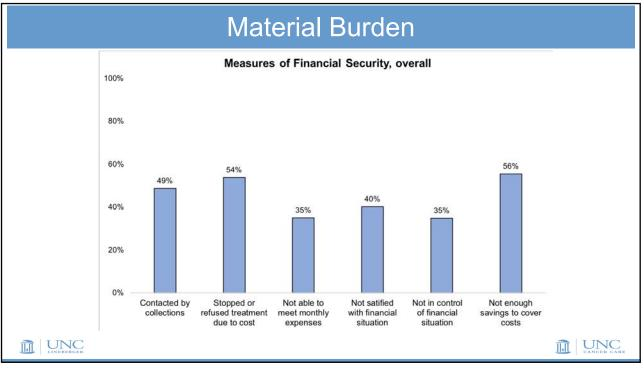


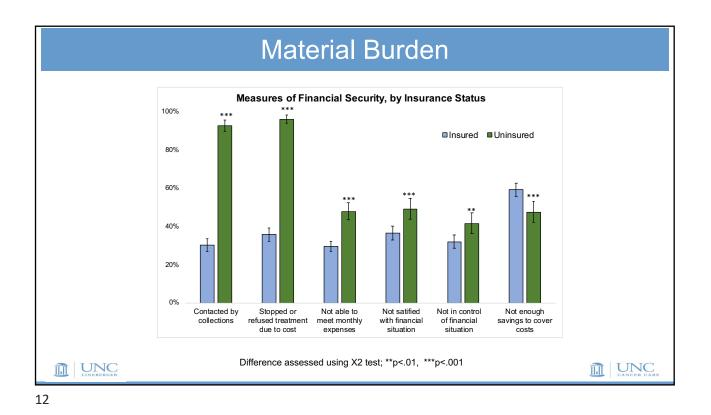


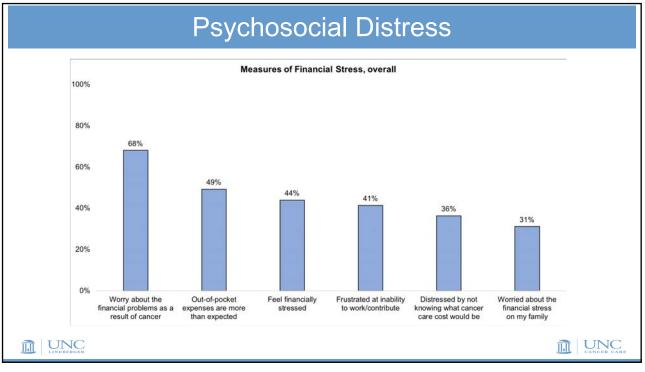
			Insured	Uninsured	p-value
N			738 (70%)	316 (30%)	
Age, mean (SD)			42.2 (10.1)	42.6 (5.7)	0.53
	Non-Hispanic W	hite	576 (78.0%)	121 (38.3%)	<0.001
Race	Non-Hispanic Bl Hispanic Non-Hispanic Ot	1054 In	dividuals finger		
Time with Metastatic Disease	<1 year 1-2 years 2-5 years	of which 3	0% were ι	ininsured	
	2-5 years 5+ years		25 (3.4%)	106 (33.5%) 22 (7.0%)	
Marital Status	Married, or living Never married Divorced/Widowe	•	544 (74.0%) 159 (21.6%) 32 (4.4%)	252 (79.7%) 18 (5.7%) 46 (14.6%)	<0.001
Living with Depend	ents		654 (88.7%)	299 (94.6%)	0.003
Household Income	<15,000 15,000-29,999 30,000-49,999 50,000 or more		13 (1.8%) 87 (11.9%) 399 (54.7%) 231 (31.6%)	38 (12.0%) 87 (27.5%) 153 (48.4%) 38 (12.0%)	<0.001
Current Work Status	Not working Working full time Working part time	e	448 (60.9%) 200 (27.2%) 61 (8.3%)	10 (3.2%) 233 (73.7%) 57 (18.0%)	<0.001
	Self employed (f	Self employed (full or part time)		16 (5.1%)	

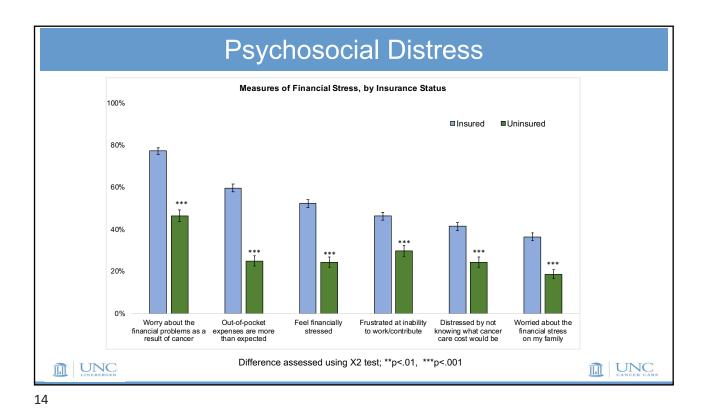
N			Insured 738 (70%)	Uninsured 316 (30%)	p-value
Age, mean (SD)			42.2 (10.1)	42.6 (5.7)	0.53
Race	Non-Hispar Non-Hispar Hispanic Non-Hispar	iic Black	576 (78.0%) 23 (3.1%) 43 (5.8%) 96 (13.0%)	121 (38.3%) 72 (22.8%) 27 (8.5%) 96 (30.4%)	<0.001
Time with Metastatic Disease	<1 year 1-2 years 2-5 years 5+ years	Uninsured pa were more l	•	37 (11.7%) 151 (47.8%) 106 (33.5%) 22 (7.0%)	<0.001
Marital Status	Married, o Never mai Divorced/\	identify as a	racial or	252 (79.7%) 18 (5.7%) 46 (14.6%)	<0.001
Living with Dependents EUTITIC		ethnic mir	ionty	299 (94.6%)	0.003
Household Income	<15,000 15,000-29,999 30,000-49,999 50,000 or more		13 (1.8%) 87 (11.9%) 399 (54.7%) 231 (31.6%)	38 (12.0%) 87 (27.5%) 153 (48.4%) 38 (12.0%)	<0.001
Current Work Status	Not working Working ful Working pa Self employ	l time	448 (60.9%) 200 (27.2%) 61 (8.3%) 27 (3.7%)	10 (3.2%) 233 (73.7%) 57 (18.0%) 16 (5.1%)	<0.001

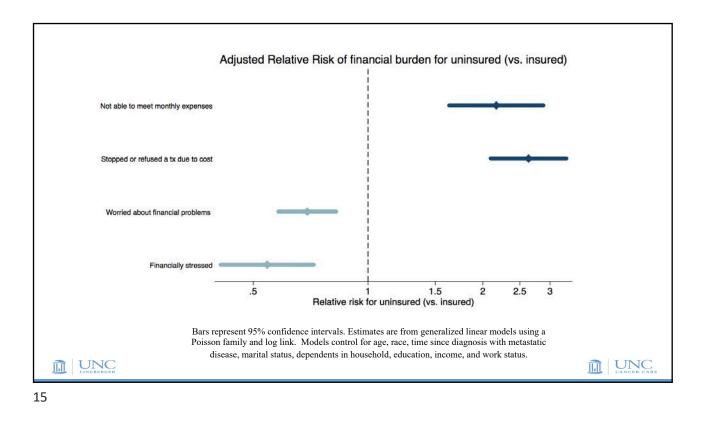
			Insured	Uninsured	p-value
N			738 (70%)	316 (30%)	p-value
Age, mean (SD)			42.2 (10.1)	42.6 (5.7)	0.53
	Non-Hispanic Wh	nite	576 (78.0%)	121 (38.3%)	<0.001
Race	mapanic		d participai ntly lower i		
Time with Metastatic Disease	<1 year 1-2 years 2-5 years 5+ years	were m	uch more li king full tim	kely to b	
Marital Status	Married, or living Never married Divorced/Widowe	·	544 (74.0%) 159 (21.6%) 32 (4.4%)	252 (79.7%) 18 (5.7%) 46 (14.6%)	<0.001
Living with Depend	ents		654 (88.7%)	299 (94.6%)	0.003
Household Income	<15,000 15,000-29,999 30,000-49,999 50,000 or more		13 (1.8%) 87 (11.9%) 399 (54.7%) 231 (31.6%)	38 (12.0%) 87 (27.5%) 153 (48.4%) 38 (12.0%)	<0.001
Current Work Status	Not working Working full time Working part time Self employed (fu		448 (60.9%) 200 (27.2%) 61 (8.3%) 27 (3.7%)	10 (3.2%) 233 (73.7%) 57 (18.0%) 16 (5.1%)	<0.001

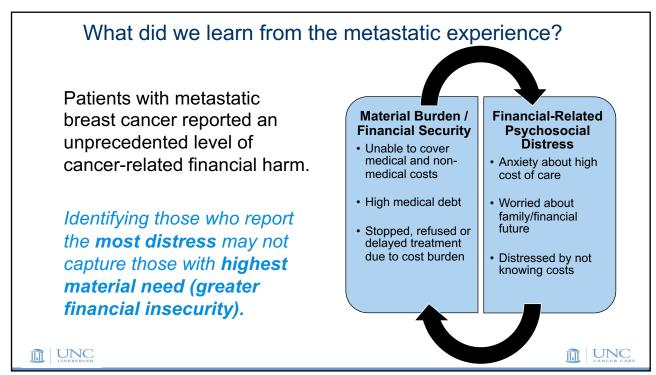


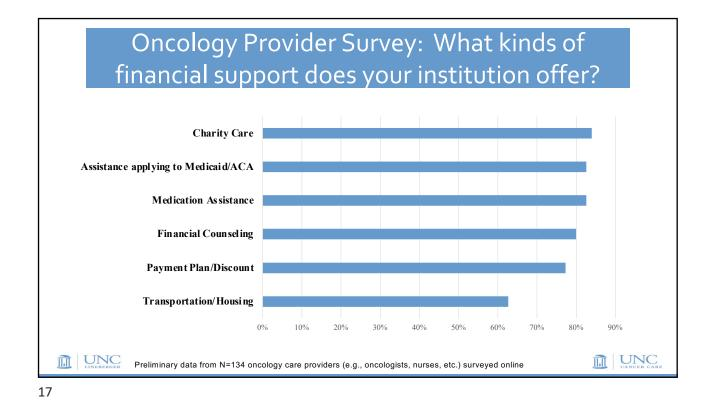


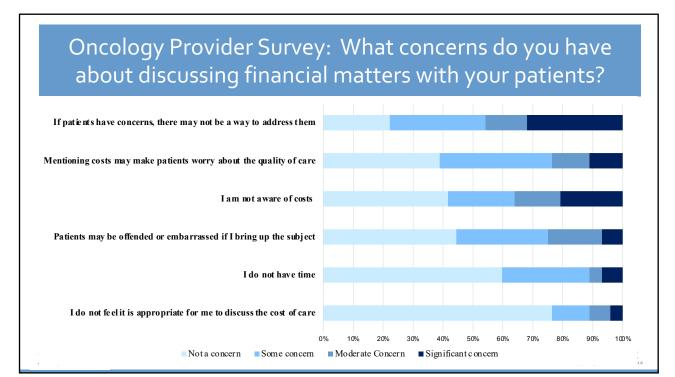








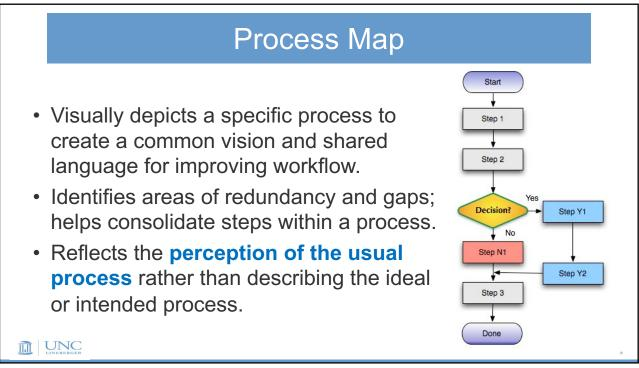


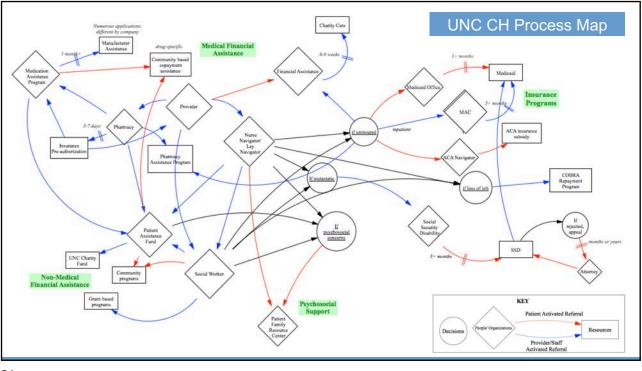


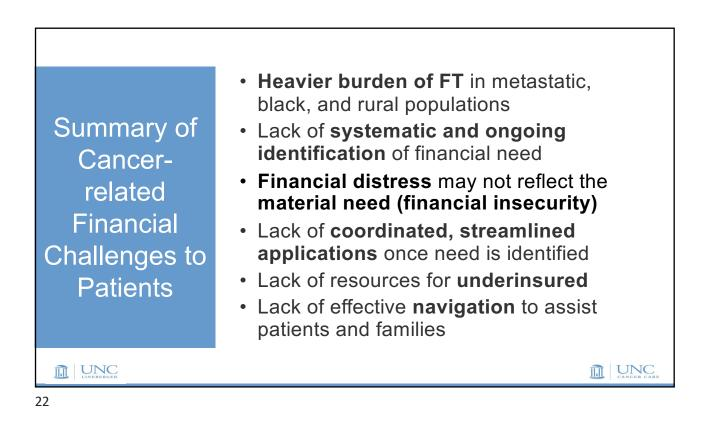
	Un	insured	Underinsured		
Resource	Systematic Identification of Need	Navigation through application process	Systematic Identification of Need	Navigation through application process	
Medicaid	Yes	Yes- if inpatient			
Affordable Care Act Subsidy	Yes	No			
Social Security Disability	Yes	No	No	No	
Cobra Repayment	No	Yes			
Charity Care	Yes	Yes	No	Yes	
Pharmacy Assistance Program	Yes	Yes			
Medication Assistance Program	Yes	Yes	Yes	Yes	
Community Based-Copay Assistance	No	No	No	No	
External Non-Profits (non- medical)	No	No	No	No	

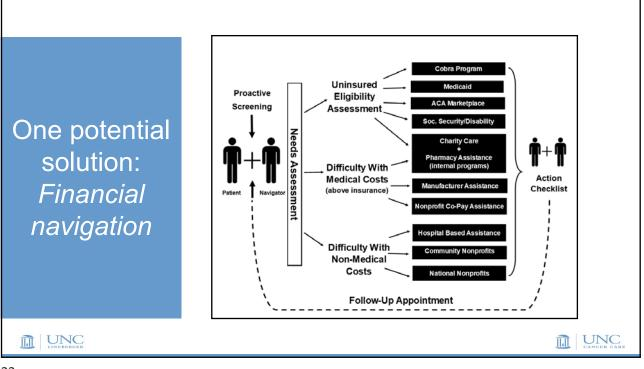
Uninsured patients have far more resources to access than do under-insured patients. A number of processes rely on patients to navigate complex, duplicative applications- additional navigation support is needed and may help patients successfully reach and obtain help from existing resources

19

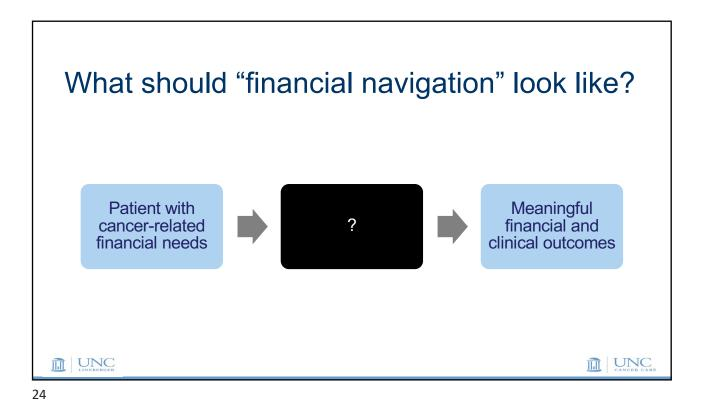




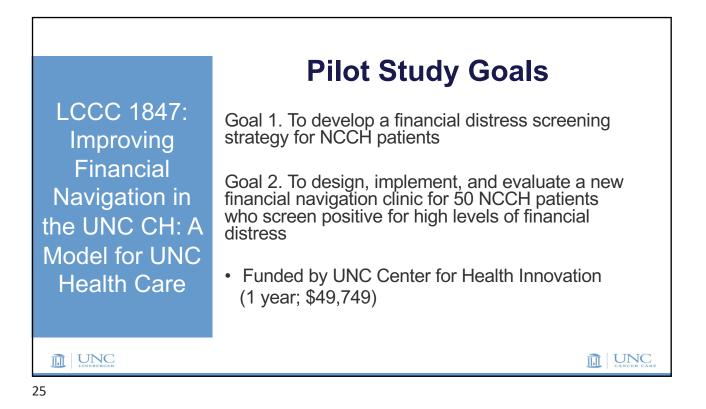


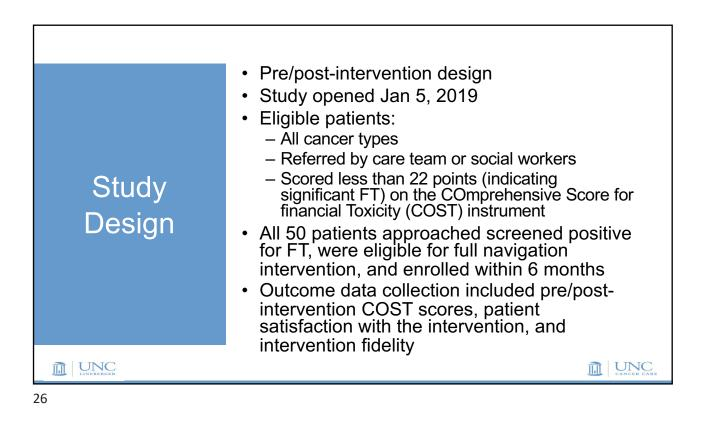


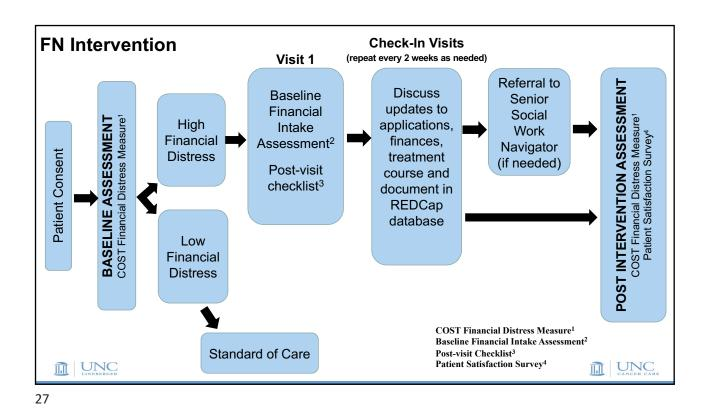


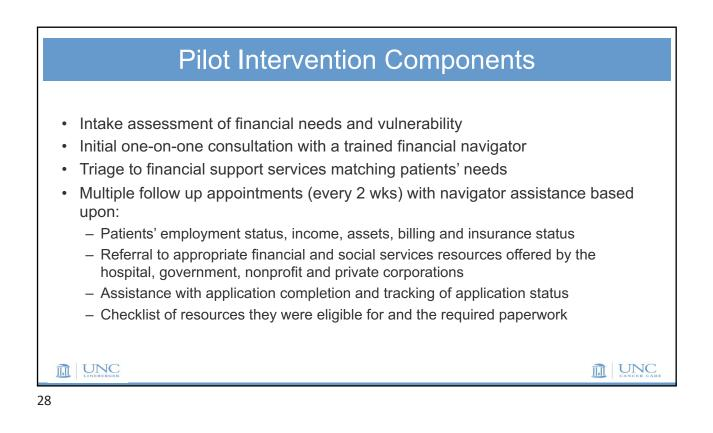


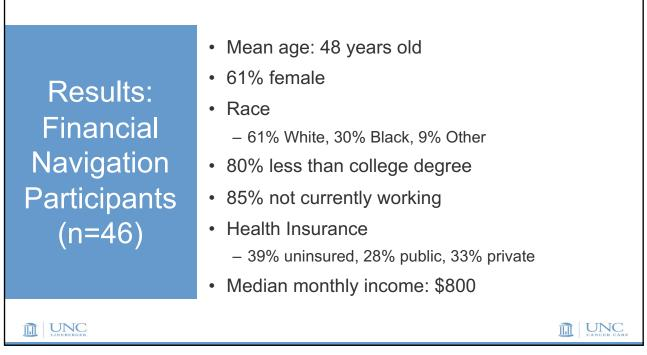
For Educational Use Only

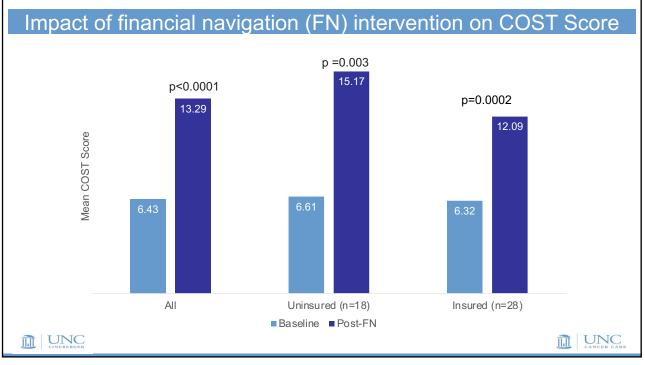


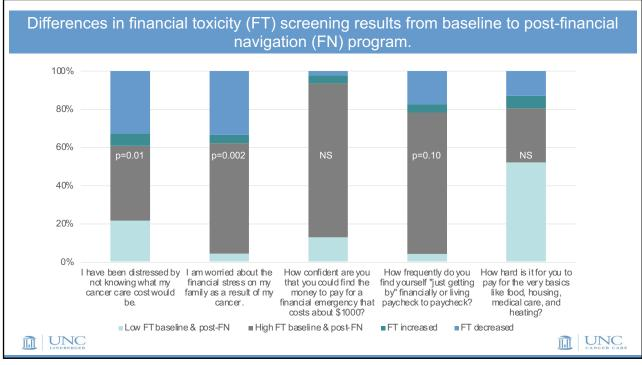


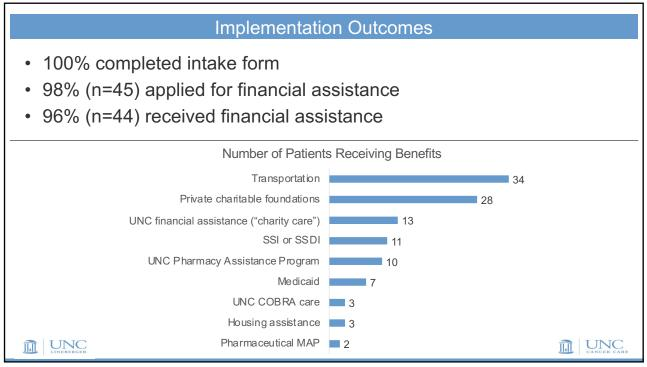


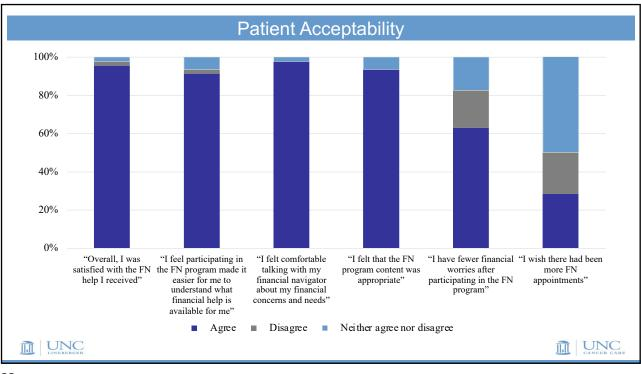


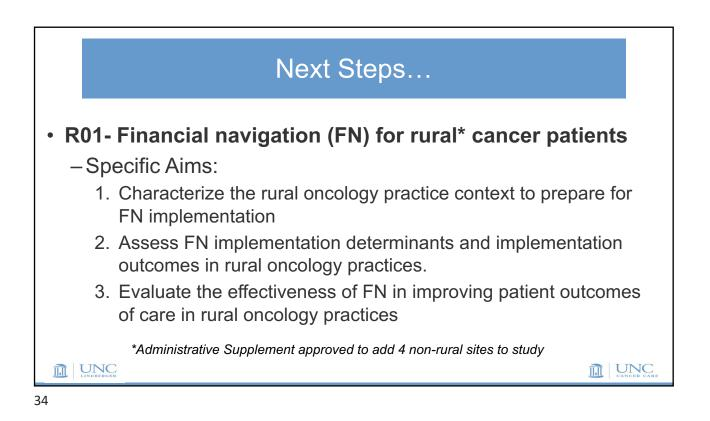


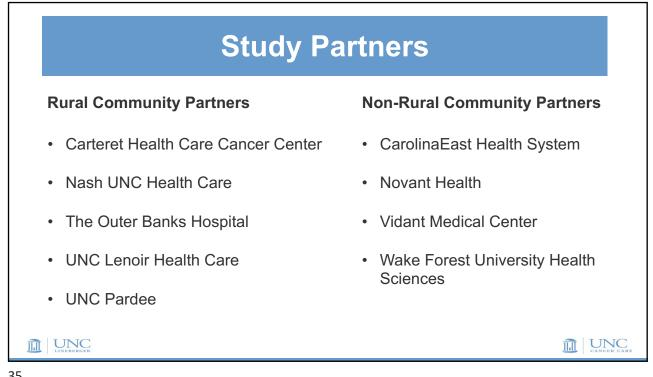




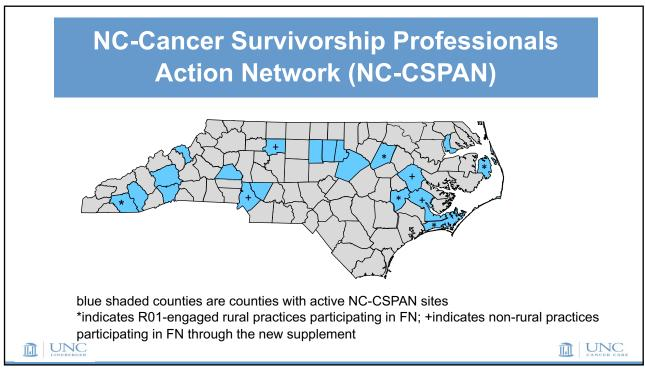


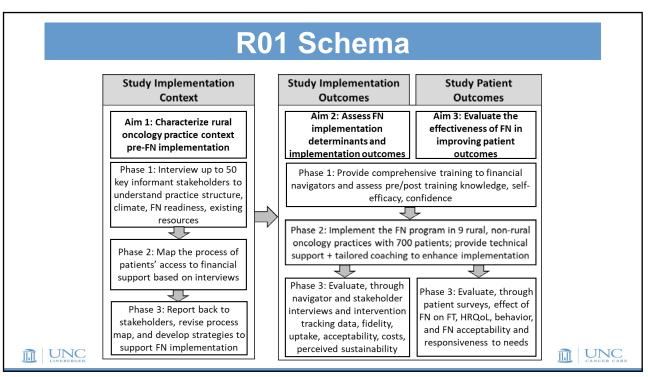


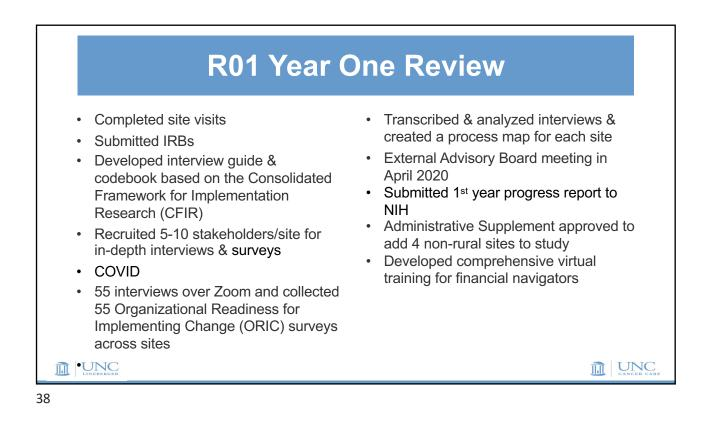


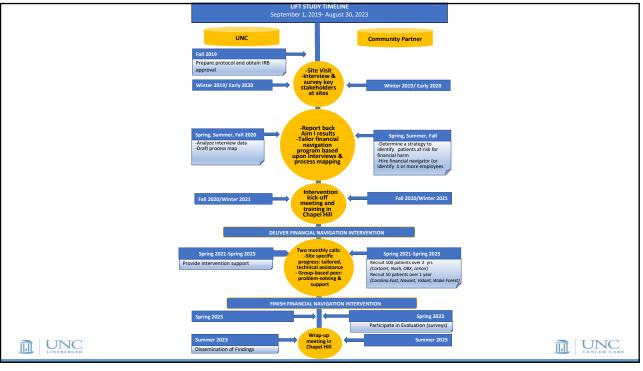


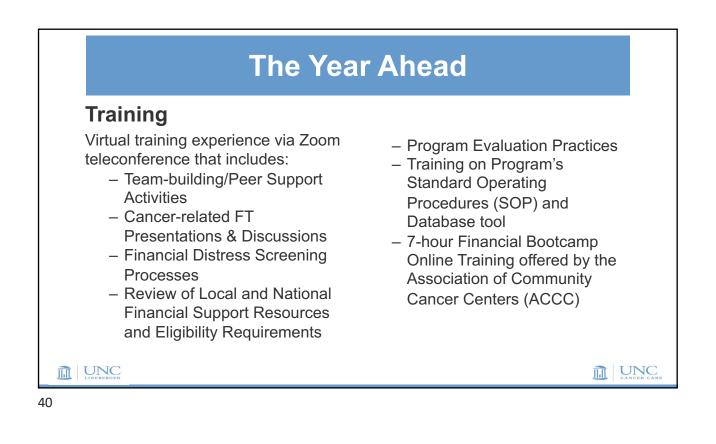


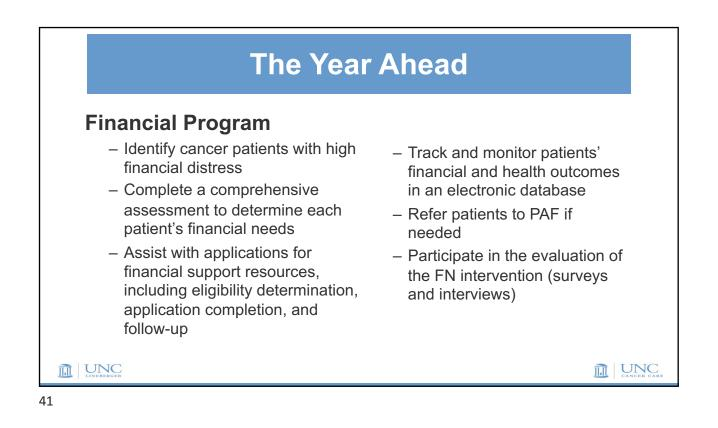


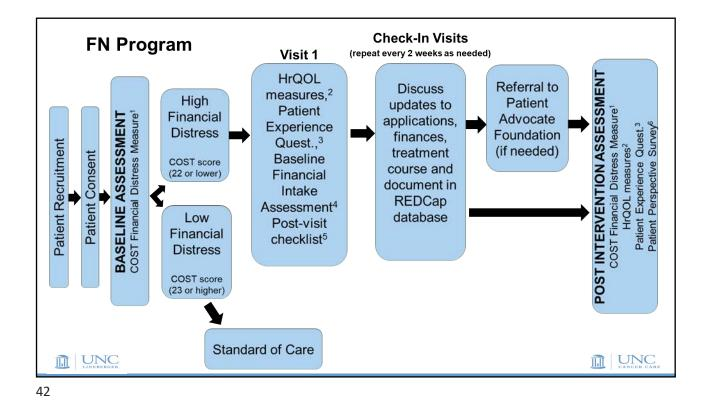


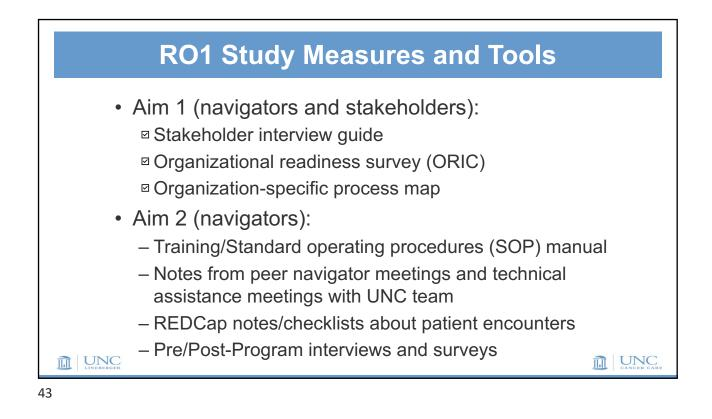


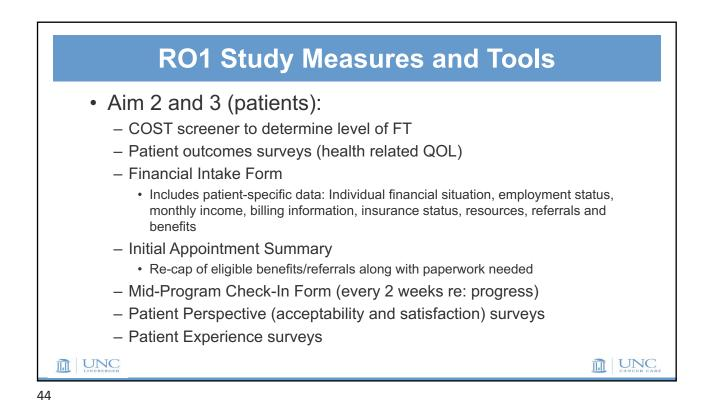


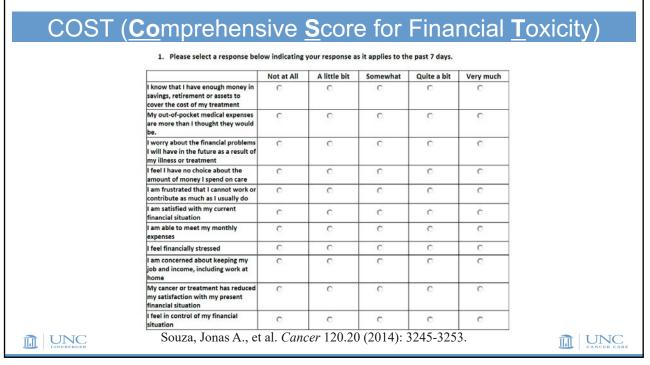


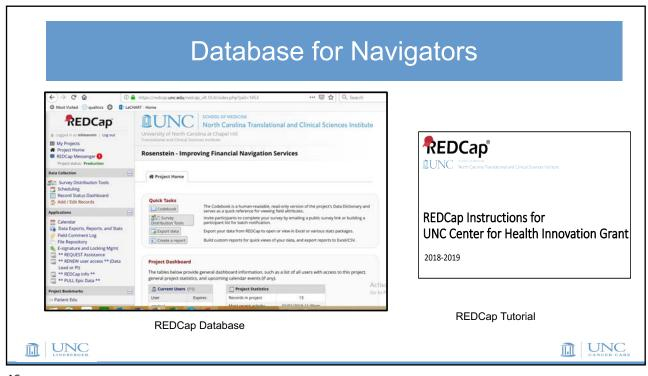















 UNC Study Team Stephanie Wheeler, PhD, MPH Donald L. Rosenstein, MD Sarah Birken, PhD Cleo A. Samuel, PhD Katherine Reeder-Hayes, MD Michelle Manning, MPH 	 Advisory Board Kate Gallagher, Patient Advocate Foundation Rachel A. Greenup, MD Mark Holmes, PhD Jennifer Leeman, MPH, DrPH, Mdiv Catherine L. Rohweder, DrPh MDiV Chris Shea, PhD
 Mindy Gellin, BSN Neda Padilla, BS Lisa Spees, PhD Caitlin Biddell, MSPH, PhD student Victoria Petermann, RN, PhD student Gabriel Blanchard, RN, OCN, AGNP-O student 	Patient member from each partner site Funding: NCI R01-CA240092, NCI P30- CA016086 Admin Supplement, UNC Innovation Award, ACS-Pfizer Foundation Independent Grants for Learning and Change
Jenny Spencer, PhD	

